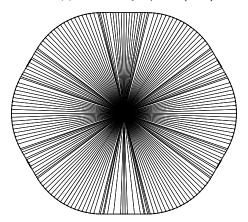
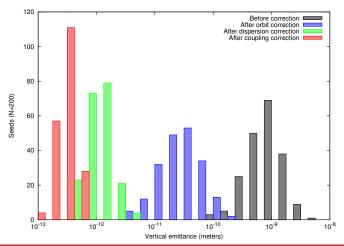
ILC DR Emittance Correction

- One detector at every quad (776), one skew quad per sextupole pair (240).
- Lattice doesn't have specific locations for vertical correctors, so they're added approximately 1/cell (192).



ILC DR Emittance Correction

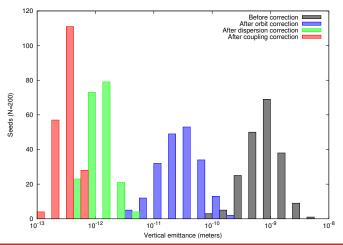
- No BPM errors at this point.
- $\bullet \ \, \mathsf{Orbit} \, \to \, \mathsf{Dispersion} \, \to \, \mathsf{Coupling}.$
- Only partial optimization of weighting.



 July 19, 2007
 Richard W. Helms
 2 of 2

ILC DR Emittance Correction

- No BPM errors at this point.
- $\bullet \ \, \mathsf{Orbit} \, \to \, \mathsf{Dispersion} \, \to \, \mathsf{Coupling}.$
- Only partial optimization of weighting.



 July 19, 2007
 Richard W. Helms
 3 of 2